RESEARCH

Open Access



Risk assessment of malaria in land border regions of China in the context of malaria elimination

Qian Zhang^{1†}, Junling Sun^{1†}, Zike Zhang^{1,2†}, Qibin Geng^{1,3}, Shengjie Lai¹, Wenbiao Hu⁴, Archie C. A. Clements⁵ and Zhongjie Li^{1*}

Abstract

Background: Cross-border malaria transmission poses a challenge for countries to achieve and maintain malaria elimination. Because of a dramatic increase of cross-border population movement between China and 14 neighbouring countries, the malaria epidemic risk in China's land border regions needs to be understood.

Methods: In this study, individual case-based epidemiological data on malaria in the 136 counties of China with international land borders, from 2011 to 2014, were extracted from the National Infectious Disease Information System. The Plasmodium species, seasonality, spatiotemporal distribution and changing features of imported and indigenous cases were analysed using descriptive spatial and temporal methods.

Results: A total of 1948 malaria cases were reported, with 1406 (72.2%) imported cases and 542 (27.8%) indigenous cases. *Plasmodium vivax* is the predominant species, with 1536 malaria cases occurrence (78.9%), following by *Plasmodium falciparum* (361 cases, 18.5%), and the others (51 cases, 2.6%). The magnitude and geographic distribution of malaria in land border counties shrunk sharply during the elimination period. Imported malaria cases were with a peak of 546 cases in 2011, decreasing yearly in the following years. The number of counties with imported cases decreased from 28 counties in 2011 to 26 counties in 2014. Indigenous malaria cases in 2014. The number of counties with indigenous cases reduced from 26 counties in 2011 to 10 counties in 2014. However, several bordering counties of Yunnan province adjacent to Myanmar reported indigenous malaria cases in the four consecutive years from 2011 to 2014.

Conclusions: The scale and extent of malaria occurrence in the international land border counties of China decreased dramatically during the elimination period. However, several high-risk counties, especially along the China–Myanmar border, still face a persistent risk of malaria introduction and transmission. The study emphasizes the importance and urgency of cross-border cooperation between neighbouring countries to jointly face malaria threats to elimination goals.

Keywords: Malaria, Border, Epidemiology, Elimination, China

*Correspondence: lizhongjiecdc@163.com

 $^{\dagger}\mbox{Qian Zhang}$, Junling Sun and Zike Zhang contributted equally to this work

¹ Division of Infectious Disease, Key Laboratory of Surveillance and Early-warning on Infectious Disease, Chinese Center for Disease Control and Prevention, 155 Changbai Rd, Changping District, Beijing 102206, China

Full list of author information is available at the end of the article



Background

Malaria is one of the most important parasitic infections in human beings. The condition is caused by infection by one or more of five *Plasmodium* species via the bite of infected female *Anopheles* mosquitoes [1, 2]. According to the World Health Organization (WHO) estimates, in 2015, 3.2 billion people were at risk of being infected with malaria and developing the disease, and 214 million cases

© The Author(s) 2016. This article is distributed under the terms of the Creative Commons Attribution 4.0 International License (http://creativecommons.org/licenses/by/4.0/), which permits unrestricted use, distribution, and reproduction in any medium, provided you give appropriate credit to the original author(s) and the source, provide a link to the Creative Commons license, and indicate if changes were made. The Creative Commons Public Domain Dedication waiver (http://creativecommons.org/ publicdomain/zero/1.0/) applies to the data made available in this article, unless otherwise stated.

of malaria and 438,000 deaths occurred globally [3]. As a result of efforts and progress made by the international community, global malaria incidence decreased dramatically between 2000 and 2010 [4]. In 2015, the WHO set the ambitious new target of reducing the global malaria burden by 90% by 2030, and it encouraged member states to fulfill the goal of malaria elimination [5]. However, many countries face challenges in achieving the elimination goal because of the threat of malaria importation and re-introduction [6], especially in border areas adjacent to high malaria endemic countries. In South Korea, for example, there had been no indigenous malaria cases after 1984, until the re-emergence of P. vivax in the demilitarized zone showed that malaria transmission along the border of North Korea would continue to be a challenge [7].

China has had remarkable success in controlling locally transmitted malaria through several initiatives facilitated by increased funding, including: effective vector control, strengthening of health systems, improving case management with more effective treatment regimens, and enhanced case reporting and surveillance [8]. Since 2010, annual numbers of reported malaria cases have fallen to unprecedentedly low levels, with only hundreds of autochthonous malaria cases now occurring in limited areas [9-11]. In 2010, the Chinese government launched the national malaria elimination programme with the goal of eliminating malaria nationwide by 2020 [12]. However, China shares more than 22,000 km of land border with 14 neighbouring countries, six of which are still malaria-endemic [3, 13, 14]. Malaria from these countries, especially Myanmar poses a major threat to the achievement and maintenance of national malaria elimination [15]. Although there were checks in international land borders, population movement between China and other malaria-endemic countries becoming even more frequent was still a high risk of malaria infection. The epidemiological situation in these high-risk areas needs to be further investigated. In this study, the changing risk of malaria occurrence in all counties with international land borders was explored following the initiation of the Chinese malaria elimination programme in 2010, in order to identify remaining high-risk areas, formulate response measures and allocate resources for malaria elimination.

Methods

National Malaria Surveillance Programme

Malaria cases are diagnosed according to the unified diagnostic criteria issued by the Chinese Ministry of Health, including clinically diagnosed and laboratory confirmed cases. All probable or laboratory confirmed cases are reported to the Chinese Center for Disease Control and Prevention (China CDC) in Beijing. The dataset used in this study consists of individual malaria cases reported by doctors within 24 h of diagnosis through the web-based National Notifiable Infectious Disease Reporting Information System at the China CDC from 2011 to 2014 [16, 17]. Health workers in both the public and private medical sectors were required to report malaria cases. The individual data include gender, age, address, nationality, date of illness onset, type of diagnosis, imported or indigenous status and laboratory test result. All the data used in this study were anonymized such that the identity of any individual case could not be ascertained.

Case definition

Malaria cases are classified as probable or confirmed based on whether they are clinically diagnosed or laboratory confirmed. Clinically diagnosed cases are defined as a patient with malaria-like symptoms who has lived in or recently travelled to areas with known malaria transmission. Laboratory-confirmed cases are defined as clinically diagnosed cases with any positive result from the following laboratory tests related to malaria: malaria parasites confirmed by microscopy, rapid diagnostic tests (RDTs) or polymerase chain reaction test [16]. Physicians in both the public and private medical sectors were required to report malaria cases. Both clinically diagnosed and laboratory-confirmed cases were included in this study.

In China, an imported case of malaria is defined as a malaria case occurring when the patient has travelled to a malaria-endemic country within the previous month. Otherwise, a malaria case is considered to be an indigenous case. Each malaria case was categorized as imported or indigenous by local public health institutes following epidemiological investigation after the case was diagnosed and reported by local physicians [18].

Study settings

All 136 Chinese counties with an international land border with any of the 14 neighbouring countries were selected in the current study. These counties are located in nine provinces: Xinjiang, Inner Mongolia, Gansu, Heilongjiang, Jilin, Liaoning, Tibet, Guangxi and Yunnan province [19]. The population density by county ranged from 0.11 to 3017 people/km², with the highest densities mainly concentrated in border counties of Yunnan, Guangxi and Liaoning provinces. Of the 14 adjacent countries, three are malaria free, five have 'eliminating malaria' status and six (Myanmar, Laos, India, Nepal, Afghanistan, Pakistan) are still in the 'controlling malaria stage' [3, 20] (Fig. 1). Population data for each study county from 2011 to 2014 were retrieved from the National Bureau of Statistics of China. The mean population per county in 2014 was 170,432 people (ranging from 7123 to 639,960).

Seasonal feature analysis

A seasonal index was used to understand seasonal patterns of malaria incidence. The index for a given month was calculated by the average number of cases for that month during the 4 years of the study, divided by the monthly mean number of cases for all months during the 4 years. No obvious seasonal pattern was expected if the seasonal index of each month was close to 1.0 [21].

Geographic distribution of disease and spatial analysis

The geographic distribution of cumulative numbers of malaria cases by county during the study period were presented. Furthermore, annual indigenous and imported malaria cases were mapped by county in Yunnan province, separately for each year. The software ArcGIS version 10.2 was used to describe the spatial distribution of malaria using a county-level polygon map.

Results

Overall epidemic features

From 2011 to 2014, a total of 1948 malaria cases were reported in 45/136 counties of China sharing international land borders, consisting of 1536 (78.9%) cases of P. vivax malaria, 361 (18.5%) cases of P. falciparum malaria and 51 (2.6%) other cases, including five (0.25%) cases of *Plasmodium malariae* malaria, three (0.15%) mixed infections and 43 (2.2%) untyped cases. There were 1406 imported cases, 1348 (96%) coming from neighbouring countries and 58 (4%) coming from nonneighbouring countries (Table 1). The proportion of imported cases in P. vivax and P. falciparum was 78.7 and 21.3%. A total of 542 indigenous cases were identified, occurring in Yunnan (521 cases), Tibet (19 cases) and Liaoning (two cases) provinces. The age distribution showed that the median age of imported cases was 33.0 years and that of indigenous cases was 32.0 years. The cumulative malaria cases by county ranged from 0 to 703. During 2011-14, 88.4% of reported cases were parasitologically confirmed cases and 11.6% were clinically-diagnosed.

In the three consecutive years from 2012 to 2014 and in the four consecutive years from 2011 to 2014, indigenous malaria cases continued to occur in seven counties of Yunnan province and in Motuo county of the Tibet autonomous region.

Among the counties in the north and west of China, most had no malaria cases, with only a small number of sporadic cases. By contrast, in the counties of the south of China, there were eight counties with more than 50 cumulative cases, all of which were located in Yunnan province and adjacent to Myanmar, which is at the malaria control stage (Fig. 1). Imported malaria cases were reported each year from 2011 to 2014, with a peak of 546 cases in 2011, decreasing yearly in the following years. The proportion of imported cases in *P. vivax* and *P. falciparum* was 78.7 and 21.3%. The number of imported cases caused by *P. vivax* decreased by 43.0% in 2012 (from 419 cases in 2011 to 239 cases in 2012) and was stable during the following years (216 cases in 2014). Imported cases caused by *P. falciparum* decreased from 121 cases in 2011 to 38 cases in 2014 (Fig. 2). The number of counties with imported cases slightly decreased from 28 counties in 2011 to 26 counties in 2014. The number of counties affected by *P. vivax* decreased from 21 in 2011 to 17 in 2014, and the number affected by *P. falciparum* decreased from 18 in 2011 to 15 in 2014.

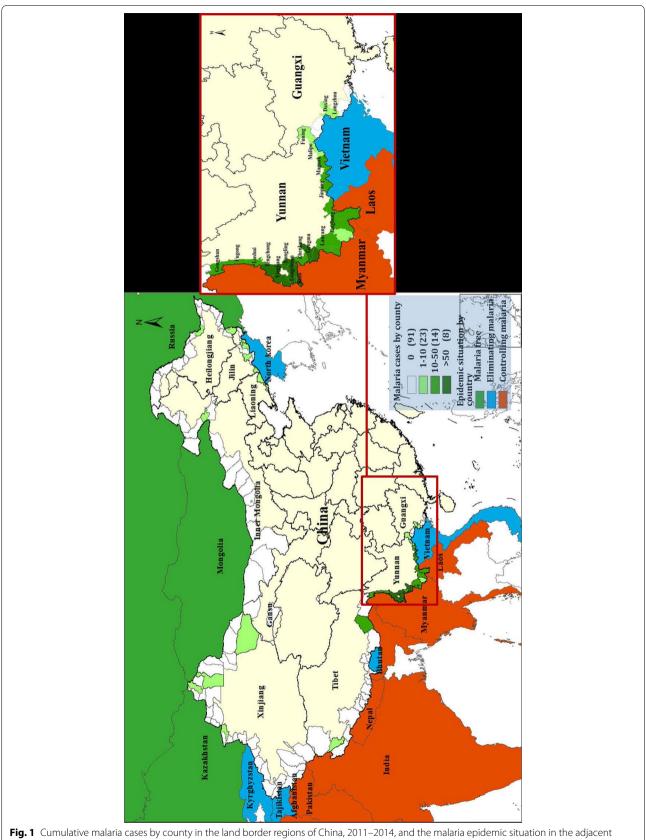
Indigenous malaria cases presented a markedly decreasing trend during the period from 2011 to 2014, with 319 indigenous cases in 2011 reducing to only 33 indigenous cases in 2014. Indigenous cases caused by *P. vivax* decreased from 253 cases in 2011 to 28 cases in 2014, and indigenous cases caused by *P. falciparum* decreased from 40 cases in 2011 to five cases in 2014. The number of counties with indigenous cases reduced from 26 counties in 2011 to 10 counties in 2014. The number of counties with indigenous cases of by *P. vivax* decreased from 25 in 2011 to 10 in 2014, and the number of counties affected by *P. falciparum* decreased from 13 in 2011 to two in 2014 (Fig. 3).

Seasonality

Malaria cases in the border counties presented obvious seasonal characteristics during the study period. In these counties, 51.0% of imported cases were reported between April and June, with a peak in May. The seasonal index was the highest (2.5) in May. Indigenous cases occurred most frequently between May and July, when 46.2% of cases were reported. The peak of indigenous case occurrence was in June, and the seasonal index was 2.7, with a lag of 1 month from that of imported cases (Fig. 4).

The border areas in Yunnan province

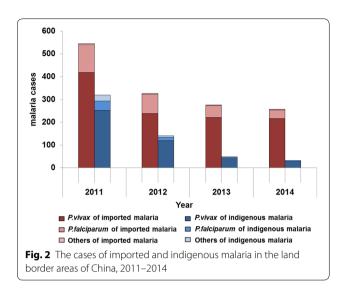
Of the total malaria cases from 2011 to 2014, 96% (1878 cases) occurred in Yunnan province. Yunnan has 25 land border counties adjacent to Myanmar, Vietnam and Laos. From 2011 to 2014, 1878 cases were reported, of which 1357 were imported and 521 were indigenous. 98.9% (1342 cases) of imported cases came from neighbouring countries (95.9% from Myanmar, 4.1% from Laos), and 1.1% (15 cases) came from non-neighbouring countries (African countries, Cambodia and Thailand). The number of counties with imported cases decreased from 21 counties in 2011 to 17 counties in 2014. Indigenous malaria cases decreased substantially from 315 cases

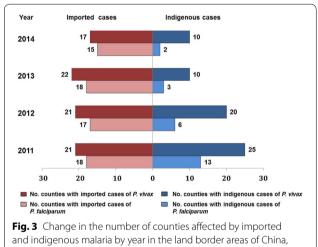


countries in 2012

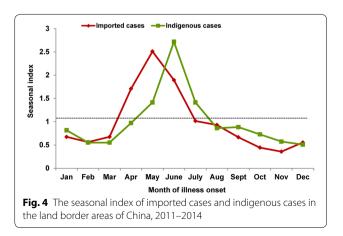
Provinces	No. and lengtl ing counties	No. and length of land border- Malaria ing counties	Malaria cases	Ses			Impor	Imported malaria case		Indig	Indigenous malaria case	ase
	No (length)	No (length) With malaria occurrence (%)	All	P. vivax (%)	P. vivax (%) P. falciparum (%) Others ^a (%)	Others ^a (%)	AII	From neigh- bouring country	From non- neighbouring	AII	No. counties in the con- secutive three years	the con- rears
								(0/)			2011-2013 2012-2014	112-2014
Yunnan	25 (4060 km) 25 (100)	25 (100)	1878	1520 (80.9)	520 (80.9) 324 (17.3)	34 (1.8)	1357	1357 1342 (98.9)	15 (1.1)	521	11 7	
Liaoning	5 (1 28 km)	5 (100)	27	3 (11.1)	22 (81.5)	2 (7.4)	25	1 (4.0)	24 (96.0)	2	0 0	
Tibet	18 (3842 km)	2 (11.1)	20	10 (50.0) 0	0	10 (50.0)	. 	0	1 (100)	19	1	
Jilin	10 (1438 km)	4 (40.0)	6	0	7 (77.8)	2 (22.2)	6	0	9 (100)	0	0 0	
Guangxi	8 (800 km)	2 (25.0)	7	2 (28.6)	3 (42.9)	2 (28.6)	7	5 (71.4)	2 (28.6)	0	0 0	
Xinjiang	32 (5600 km)	4 (12.5)	4	0	3 (75.0)	1 (25.0)	4	0	4 (100)	0	0 0	
Heilongjiang	18 (3045 km)	2 (11.1)	2	1 (50.0)	1 (50.0)	0	2	0	2 (100)	0	0 0	
Inner Mongolia	19 (4200 km)	1 (5.3)	-	0	1 (100)	0	<i>.</i>	0	1 (100)	0	0 0	
Gansu	1 (65 km)	0	0	0	0	0	0	0	0	0	0 0	
Overall	136	45 (33.1)	1948	1536 (78.9) 361 (18.5)	361 (18.5)	51 (2.6)	1406	1348 (95.9)	58 (4.1)	542	12 8	
^a Others containe	d <i>P. malariae</i> , mixe	^a Others contained <i>P. malariae</i> , mixed infection cases and untyped cases	l untyped case.	S								

-14
Ę
SO 1
a,
Ē
Ù
0
ũ
ġ
5 E
qe
ē
qp
an
e
臣
ŭ
ž
Ď
à
es
as
ia
lar
na
l Sr
ğ
Je
ġ
aŭ
Ď
Ť
odu
<u></u>
Ē
Table
Ta





2011-2014



in 2011 to 28 cases in 2014. The counties with indigenous cases also decreased substantially from 24 counties in 2011 to 9 counties in 2014. In the border counties adjacent to Laos and Vietnam, malaria cases declined markedly from 73 cases in 2011 to seven cases in 2014. Indigenous cases were not reported in these counties in 2014, and there were only a few imported cases. All seven bordering counties of Yunnan province where indigenous malaria cases occurred constantly in the three consecutive years from 2012 to 2014 were adjacent to Myanmar (Fig. 5).

Discussion

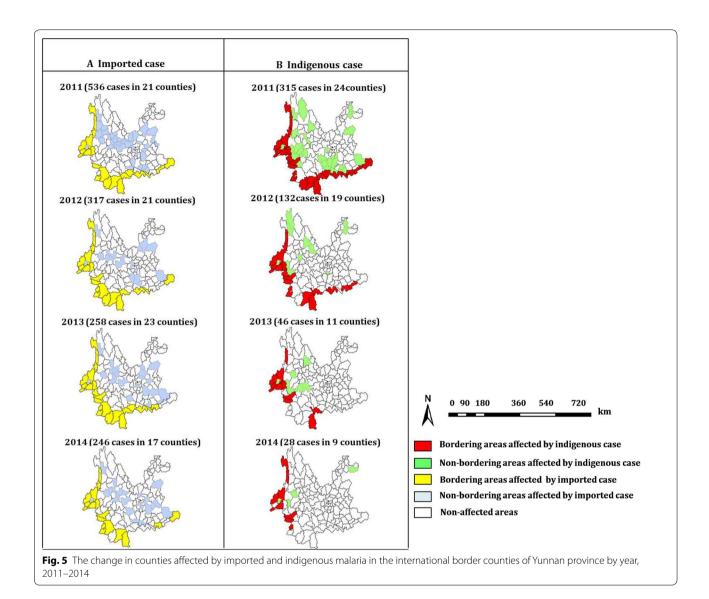
This study found that the magnitude and geographic distribution of malaria in the international land border counties of China decreased dramatically since the initiation of the malaria elimination programme in 2010. There has been a lot more imported malaria than indigenous malaria in these regions.

Regional diversity affects the epidemiological characteristics of malaria in the land border regions in northern, western and southern China. In northern and western China, including Inner Mongolia, Xinjiang, Gansu, Heilongjiang and Jilin provinces, low population density and climate are not conducive to the transmission of malaria. Therefore, few local malaria cases were confirmed in these provinces. Moreover, the neighbouring countries of these provinces are generally low-transmission settings. The WHO categorizes Mongolia, Russia and Kazakhstan as malaria-free countries, and they present almost no risk of introducing malaria into China [22].

Nevertheless, in Liaoning province, indigenous malaria recently emerged in Dandong city. Dandong city is close to the border with North Korea, with frequent movement of people and goods across the border, and mosquito vectors capable of malaria transmission [23–26]. Currently, the risk of malaria spreading from North Korea to China is hard to estimate, because the epidemic situation in North Korea is uncertain [3].

In Motuo county of Tibet, the local humid and subtropical monsoon climate is suitable for mosquitoes breeding. Because it is a remote area, healthcare services have difficulty reaching the local population [27]. In order to achieve the nationwide elimination goal, malaria prevention and treatment should be prioritized in such hard-to-reach areas.

There were most reported malaria cases in Yunnan province, and the adjacent countries of Yunnan were in the controlling malaria stage. Hence, Yunnan province was further focused on. Several counties in Yunnan with persistent indigenous malaria cases, especially along the border with Myanmar, pose the greatest threat to achieving national malaria elimination [28]. However,



it is encouraging that malaria in the land border regions of Yunnan province was effectively controlled in recent years by joint and cross-border prevention and control strategies. Indigenous transmission of malaria has been interrupted in many regions. The strategies used include timely detection, diagnosis and appropriate treatment for malaria cases; finding the source of infection promptly in all land border counties; setting up malaria prevention stations in the border points; and active screening in exported labour to reduce the spread of malaria out of China [29–31].

Nevertheless, indigenous malaria cases still consistently occurred in several land border counties during this study. The border of Yunnan province is nearly 4060 km, with 18 border ports and 643 border pathways. Because Yunnan province has the highest border region population density, frequent cross-border travel and difficulty managing the migrant population, prevention and control of malaria a more complex [32, 33]. The key Challenges of elimination by 2020 are mainly related to cross-border and imported malaria. Therefore, more sensitive and quicker responses for case identification are necessary. Village-level capacity for malaria diagnosis, treatment and county-level surveillance and management of exported labour should be strengthened to prevent local secondary malaria case occurrence [34]. International collaborations as the Asia Pacific Malaria Elimination Network, the Asia Pacific Leaders Malaria Alliance and China's Belt and Road Initiative need to be further enhanced for the control of imported malaria.

This study only focused on malaria risk in land border regions, because China has long land borders and some neighbouring countries are highly-endemic for malaria. However, in today's world, malaria can be imported through air and sea transportation, and this could also potentially reintroduce local transmission in areas in the interior with conditions conducive to malaria transmission. For example, a large outbreak of imported malaria occurred in 2013 in Shanglin county, the inner county of Guangxi autonomous regions, which arose from Chinese gold miners returning from overseas (30). Further study of malaria importation and reintroduction should occur in regions with concentrated air and sea transportation and high levels of tourism.

Conclusions

The scale and extent of malaria occurrence in the international border counties of China have decreased sharply during implementation of the national malaria elimination programme. However, areas along the China– Myanmar border are still facing a high risk of malaria introduction and local transmission. Malaria infection in these hotspots is the main threat to achieving and maintaining malaria elimination in China. Surveillance and elimination strategies should be adjusted to account for these changes, and further research should explore the features of these areas to achieve the goal of national malaria elimination by 2020.

Authors' contributions

QZ and ZL conceived, designed and supervised the study. QZ, JS and ZZ carried out the study, finalized and interpreted the analysis, and wrote the drafts of the manuscript. QG assisted in data collection and analysis. SL, WH and ACC participated in the results interpretation and manuscript revision. All authors read and approved the final manuscript.

Authors' information

Qian Zhang is an epidemiologist at the Chinese Center for Disease Control and Prevention. Her research interests include the epidemiology of parasitic disease and emerging infectious disease.

Author details

¹ Division of Infectious Disease, Key Laboratory of Surveillance and Early-warning on Infectious Disease, Chinese Center for Disease Control and Prevention, 155 Changbai Rd, Changping District, Beijing 102206, China. ² Center of Clinical Laboratory, the First Affiliated Hospital, College of Medicine, Zhejiang University, Hangzhou, China. ³ State Key Laboratory of Virology and College of Life Sciences, Wuhan University, Wuhan, China. ⁴ School of Public Health and Social Work, Queensland University of Technology, Brisbane, Australia. ⁵ Research School of Population Health, College of Medicine, Biology and Environment, The Australian National University, Canberra, Australia.

Acknowledgements

We acknowledge the hospitals and local health departments for assistance in coordinating data collection. We also thank the local Centers for Disease Control and Prevention for their valuable assistance during the course of our research.

Competing interests

The authors declare that they have no competing interests.

Availability of data and materials

All data are presented in the manuscript.

Ethics approval and consent to participate

As the study was a statistical analysis of data from malaria surveillance programmes, human subjects' consent to participate was not indicated because the surveillance data utilized was existing, aggregate and without personal identifiers. The Ethical Review Committee of Chinese Center for Disease Control and Preventive reviewed the analysis protocol and deemed that it did not require ethical approval.

Consent for publication

All authors of the manuscript have read and agreed to publish this manuscript. They are accountable for all aspects of the accuracy and integrity of the manuscript in accordance with ICMJE criteria.

Funding

This study was supported by grants from the Ministry of Science and Technology of China (2012ZX10004-201, 2012ZX10004-220, 2014BAI13B05) and the Ministry of Health of China (No. 201202006). The funding bodies had no role in the study design, data collection and analysis, preparation of the manuscript, or decision to publish.

Received: 10 August 2016 Accepted: 28 October 2016 Published online: 08 November 2016

References

- 1. White NJ. The treatment of malaria. N Engl J Med. 1996;335:800-6.
- White NJ, Pukrittayakamee S, Hien TT, Faiz MA, Mokuolu OA, Dondorp AM. Malaria. Lancet. 2014;383:723–35.
- 3. WHO. World Malaria Report: 2015. Geneva: World Health Organization; 2015.
- Chiyaka C, Tatem AJ, Cohen JM, Gething PW, Johnston G, Gosling R. Infectious disease. The stability of malaria elimination. Science. 2013;339:909–10.
- 5. WHO. Global technical strategy for malaria 2016–2030. Geneva: World Health Organization; 2015.
- Wangdi K, Gatton ML, Kelly GC, Clements AC. Cross-border malaria: a major obstacle for malaria elimination. Adv Parasitol. 2015;89:79–107.
- Chai JY. Re-emerging *Plasmodium vivax* malaria in the Republic of Korea. Korean J Parasitol. 1999;37:129–43.
- Tang LH. Malaria in China: from control to elimination(in Chinese). Int J Med Parasit Dis. 2009;36:258–65.
- Feng J, Xiao HH, Xia ZG, Zhang L, Xiao N. Analysis of malaria epidemiological characteristics in the People's Republic of China, 2004–2013. Am J Trop Med Hyg. 2015;93:293–9.
- Zhang Q, Lai S, Zheng C, Zhang H, Zhou S, Hu W, et al. The epidemiology of *Plasmodium vivax* and *Plasmodium falciparum* malaria in China, 2004–2012: from intensified control to elimination. Malar J. 2014;13:419.
- Wang SQ, Li YC, Zhang ZM, Wang GZ, Hu XM, Whitney AQ. Prevention measures and socio-economic development result in a decrease in malaria in Hainan. China. Malar J. 2014;13:362.
- National Health And Family Planning Commission. Action Plan of China Malaria Elimination (2010–2020). http://www.gov.cn/zwgk/2010-05/26/ content_1614176.htm. Accessed 10 Oct 2015.
- Richards AK, Smith L, Mullany LC, Lee CI, Whichard E, Banek K, et al. Prevalence of *Plasmodium falciparum* in active conflict areas of eastern Burma: a summary of cross-sectional data. Conflict Health. 2007;1:9.
- 14. Zhou G, Sirichaisinthop J, Sattabongkot J, Jones J, Bjornstad ON, Yan G, et al. Spatio-temporal distribution of *Plasmodium falciparum* and *P. vivax* malaria in Thailand. Am J Trop Med Hyg. 2005;72:256–62.
- Wang RB, Zhang J, Zhang QF. Malaria baseline survey in four special regions of northern Myanmar near China: a cross-sectional study. Malar J. 2014;13:302.
- Ministry of Health of the People's Republic of China. [Diagnostic criteria for malaria (WS259–2006)])(in Chinese). Beijing: People's Medical Publishing House. 2006:1–10.
- 17. Wang L, Wang Y, Jin S, Wu Z, Chin DP, Koplan JP, et al. Emergence and control of infectious diseases in China. Lancet. 2008;372:1598–605.
- Chinese Center for Disease Control and Prevention. Chinese technical scheme of malaria elimination. 2011. http://www.chinacdc.cn/jkzt/crb/ nj/jszl_2223/201109/. Accessed 11 Oct 2015.

- The Central People's Government of the People's Republic of China. [The list of land border counties of China](in Chinese). http://www.gov.cn/ test/2006-07/14/content_335831.htm. Accessed 11 Oct 2015.
- Cotter C, Sturrock HJ, Hsiang MS, Liu J, Phillips AA, Hwang J, et al. The changing epidemiology of malaria elimination: new strategies for new challenges. Lancet. 2013;382:900–11.
- Xiao D, Long Y, Wang S, Wu K, Xu D, Li H, et al. Epidemic distribution and variation of *Plasmodium falciparum* and *Plasmodium vivax* malaria in Hainan, China during 1995–2008. Am J Trop Med Hyg. 2012;87:646–54.
- Feachem RG, Phillips AA, Hwang J, Cotter C, Wielgosz B, Greenwood BM, et al. Shrinking the malaria map: progress and prospects. Lancet. 2010;376:1566–78.
- Teng C, Lei L, Sun YW, Tian J. [Prevalence of malaria in Liaoning Province, 2008 to 2013] (in Chinese). Chin J Schisto Control. 2014;26:200–2.
- Yu DM, Liu Y, Ren CR. Epidemiology trend analysis on malaria in Dandong City of Liaoning Province, 2005–2010 (in Chinese). Nat Med J China. 2011;91:1654–6.
- Qin D, Shao YZ, Sun M. Epidemiology trend analysis on malaria in Dandong City of Liaoning Province, 1999–2003 (in Chinese). Dis Surveill. 2004;19:388–9.
- Teng C, Sun YW, Tian J. [Intervention effect of health education on malaria in rural residents of Dandong City, Liaoning province] (in Chinese). Int J Med Parasit Dis. 2014;41:159–62.

- Zhang ZX, Zhou HN, Zhao XT, Chang FX, Wang HJ, Li XJ, et al. Epidemiological survey on malaria situation in Motuo County of Tibet, China (in Chinese). Chin J Parasitol Parasit Dis. 2008;26:343–8.
- Liu H, Xu JW, Yang HL, Li M, Sun CD, Yin YJ, et al. Investigation and control of a *Plasmodium falciparum* malaria outbreak in Shan Special Region II of Myanmar along the China-Myanmar Border from June to December 2014. Infect Dis Poverty. 2016;5:32.
- Wang DQ, Li SG, Cheng ZB, Xiao N, Chris C, Jimee H, et al. Transmission risk from imported *Plasmodium vivax* malaria in the China-Myanmar border region. Emerg Infect Dis. 2015;21:1861–4.
- Li ZJ, Yang YC, Xiao N, Zhou S, Lin KM, Wang DQ, et al. Malaria Imported from Ghana by Returning Gold Miners, China, 2013. Emerg Infect Dis. 2015;21:864–7.
- 31. Xu JW, Liu H. Border malaria in Yunnan, China. Southeast Asian J Trop Med Public Health. 1997;28:456–9.
- Zhou GF, Sun L, Xia RJ, Duan YZ, Xu JW, Yang HL, et al. Clinical Malaria along the China-Myanmar Border, Yunnan Province, China, January 2011– August 2012. Emerg Infect Dis. 2014;20:675–8.
- Bi Y, Hu WB, Yang HL, Zhou XN, Yu WW, Guo YM, et al. Spatial patterns of malaria reported deaths in Yunnan Province. China. Am J Trop Med Hyg. 2013;87:526–35.
- Zhou XN, Bergquist R, Tanner M. Elimination of tropical disease through surveillance and response. Infect Dis Poverty. 2013;2:1.

Submit your next manuscript to BioMed Central and we will help you at every step:

- We accept pre-submission inquiries
- Our selector tool helps you to find the most relevant journal
- We provide round the clock customer support
- Convenient online submission
- Thorough peer review
- Inclusion in PubMed and all major indexing services
- Submit your manuscript at www.biomedcentral.com/submit

• Maximum visibility for your research

